

DIVIDER - 70103

Fits DU-HA Part Numbers

70103

70114

DU-HA Tote – *Portable Storage*

Installation Instructions:

Center Brace

The Center Brace (I) must be in position at all times, unless you are loading or unloading items in the Tote. The Brace can be removed from both inserts, as shown in 1a or it can be removed from one end, and rotated 90° 1b.

2 Pull Strap

If desired, attach the Pull Strap (B) to a handle on either end of the DU-HA Tote (A) by wrapping the Pull Strap around the handle and pulling the Pull Strap through its loop on one end.

Foam Organizer / Gun Rack / Stiffeners

(a) Sandwich each Foam Organizer / Gun Rack (C) in between two Plastic Stiffeners (D).
(b) Place each Foam Organizer / Gun Rack / Stiffener assembly into the channel slots in the side walls of the Tote (A), facing opposing directions.

Note: You may have to bend the assembly to get it into place or put each piece in separately. (Hint – The stock of a gun should rest in a large groove and the barrel rests in a small groove.)

4 Dividers

Slide one Divider (D) over each Foam Organizer / Gun Rack / Stiffener assembly, with the square corners to the middle, interlocking the center grooves. Dividers should rest on the Tote bottom.

5 Velcro Straps

To secure guns in the Tote, loop each Velcro Strap (F) through the holes in the top of the Foam Organizer / Gun Rack / Stiffener assembly. Wrap the Velcro Strap around the gun, then attach the Velcro Strap to itself and make sure it is securely fastened.

(Note: Proper use of the Velcro Straps helps prevent guns from bouncing around on rough terrain.)

🚯 Trays

Two Trays (G) can fit in the Tote at one time. Insert Tray Dividers (H) in desired slots of the Trays to organize cargo.

Optional Tote Slide Bracket

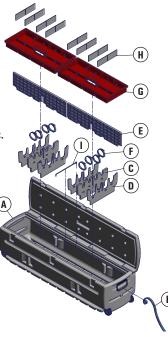
The Tote Slide Bracket is available as an option to ease access to cargo and secure the Tote for transportation in a vehicle. (*Part # 70104.*) *Included with Tote P/N: 70114.*

Safety Instructions:

Warning: 75 LBS CAPACITY – DO NOT EXCEED 75 POUNDS OF

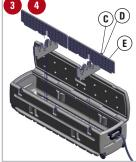
CARGO IN THE TOTE. CAUTION – Tote must be secured in vehicle at all times with the lid latched while transporting. Do not store explosives or hazardous materials in the Tote. Do not place loaded guns in the Tote. For further instructions refer to the vehicle owner's manual or contact DU-HA, Inc.

| Part | Description | Qty |
|------|---------------------------|-----|
| Α | DU-HA Tote | 1 |
| В | Pull Strap | 1 |
| C | Foam Organizer / Gun Rack | 2 |
| D | Plastic Stiffener | 4 |
| E | Divider | 2 |
| F | Velcro Strap | 8 |
| G | Tray | 2 |
| Н | Tray Divider | 16 |
| Ι | Center Brace | 1 |

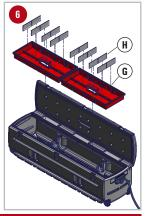












DU-HA, Inc. // website: www.du-ha.com // phone: 1.866.306.DUHA (3842) // fax: 1.218.998.4013 // 306 Saint Andrews Street South, Fergus Falls, MN 56537