NEW HOLLAND T9.615 & T9.670 WITH SMART TRAX

TRACTOR STALK STOMPER INSTALLATION

Safety Recommendations:

Prior to installation, removal or maintenance of May Wes Stalk Stompers, park tractor on level ground and lock the brakes. In addition, please follow all safety recommendations listed in the OEM owner's manual.

Installation:

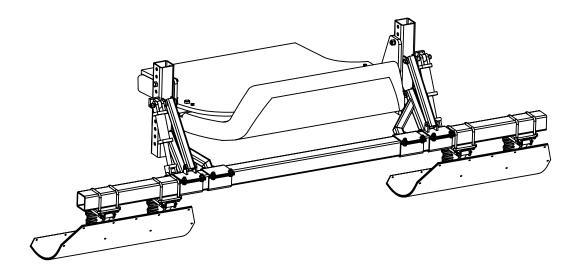
- 1) Replace factory toolbox bracket on the right* side of tractor with 22419 (Mount Plate).

 Reuse factory hardware for applications with cast bumper on the tractor (See Page 2).

 Reuse factory hardware along with the 7/8" hardware provided with the kit for applications without the cast bumper on the tractor (See Page 3).
- 2) Replace factory toolbox bracket on the left* side of tractor with 22420 (Mount Plate).

 Reuse factory hardware for applications with cast bumper on the tractor (See Page 2).

 Reuse factory hardware along with the 7/8" hardware provided with the kit for applications without the cast bumper on the tractor (See Page 3).
- 3) Proceed to mounting the Lift Arm Assemblies using 3/4" hardware supplied with mount kit and instructions provided with each Lift Arm Kit.
- * All orientation references are from the operators position.

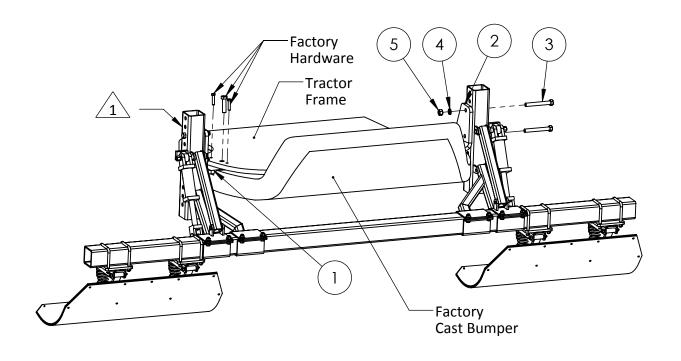




120 Eastgate Drive SE PO Box 7 Hutchinson, MN 55350 1-800-788-6483 1-320-587-2322 1-320-587-6112 (Fax)

WWW.MAYWES.COM

INSTALLATION WITH FACTORY CAST BUMPER



NOTES:



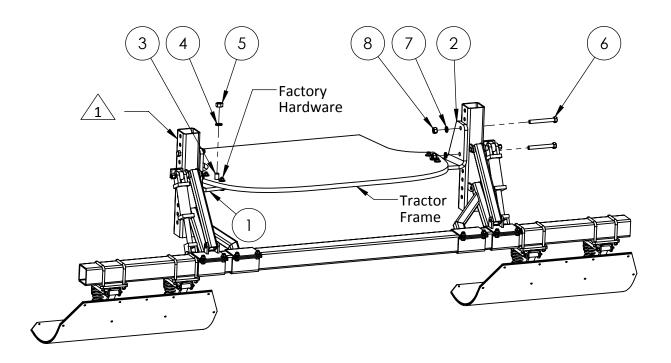
ITEM#	PART#	DESCRIPTION	QTY
1	22419	MOUNT PLATE (RIGHT)	1
2	22420	MOUNT PLATE (LEFT)	1
3	00033	BOLT, 3/4"-10 X 6" HEX	4
4	00237	WASHER, 3/4" SPRING LOCK	4
5	00199	NUT, 3/4"-10 HEX	4



120 Eastgate Drive SE PO Box 7 Hutchinson, MN 55350 1-800-788-6483 1-320-587-2322 1-320-587-6112 (Fax)

WWW.MAYWES.COM

INSTALLATION WITH OUT FACTORY CAST BUMPER



ITEM#	PART#	DESCRIPTION	QTY
1	22419	MOUNT PLATE (RIGHT)	1
2	22420	MOUNT PLATE (LEFT)	1
3	01015	BOLT, 7/8"-9 X 3" HEX	2
4	00239	WASHER, 7/8" SPRING LOCK	2
5	00201	NUT, 7/8"-9 HEX	2
6	00033	BOLT, 3/4"-10 X 6" HEX	4
7	00237	WASHER, 3/4" SPRING LOCK	4
8	00199	NUT, 3/4"-10 HEX	4

NOTES:



Graphics are for reference only and do not represent final assembled height.

MAY WES

Original Poly People
A DIVISION OF PRIDE SOLUTIONS

120 Eastgate Drive SE PO Box 7 Hutchinson, MN 55350 1-800-788-6483 1-320-587-2322 1-320-587-6112 (Fax)

WWW.MAYWES.COM

PAGE 3 OF 4 Doc #: 10175_A

OPTIONAL TOOLBOX MOUNTING (HARDWARE NOT INCLUDED)







120 Eastgate Drive SE PO Box 7 Hutchinson, MN 55350 1-800-788-6483 1-320-587-2322 1-320-587-6112 (Fax)

WWW.MAYWES.COM